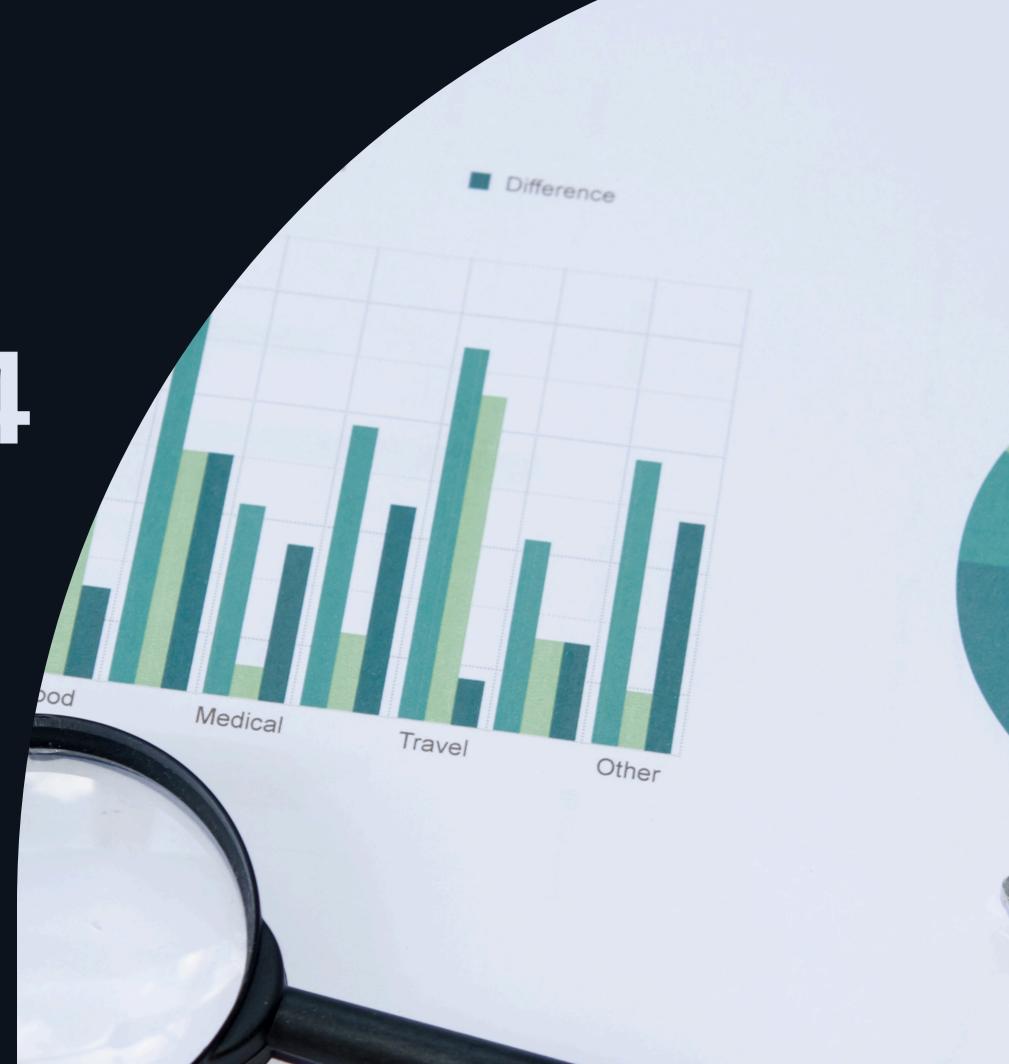

ESL Stats FY 2023-2024

Susan Kocaba

CSDE Educational Consultant



In 2023-2024, what percentage of all adult education students were identified as ESL?





66%

In 2023-2024, CT Program Enrollment totaled 18,766 students.

ESL enrollment accounted for 12,310 of that enrollment. (12 hours or more with a valid entry-level)

How many countries were represented in 2023-2024?



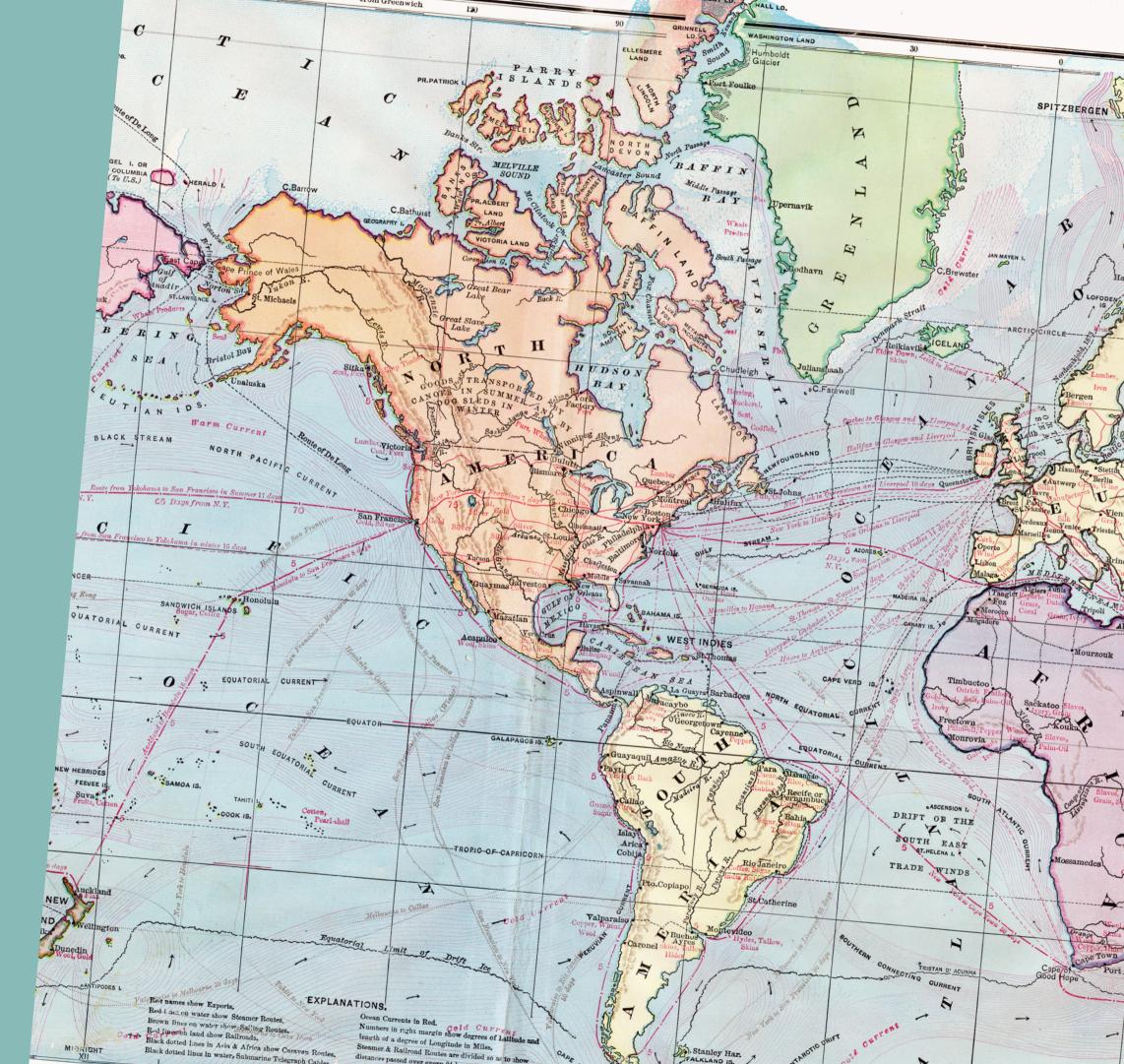
B 152

C 197

D 85

152

In 2023-2024, 152 countries were represented from Afghanistan to Zimbabwe and 150 countries in between.



Rank the order of the top five countries represented.



B Peru

C Haiti

Dominican Republic

E Ecuador

5 - Dominican Republic (709)

4 - Brazil (813)

3 - Peru (883)

2 - Ecuador (1,628)

1 - Haiti (2,360)



The majority of the adult education students tested into which NRS level?

- Low Intermediate (NRS 4)
- B High Beginning (NRS 3)
- Low Beginning (NRS 2)
- Advanced (NRS 6)


High Beginning (NRS 3)

Educational Functioning Level at Entry: ESL L3 High Beginning - **3,574**

Followed by...
Educational Functioning Level at Entry:
ESL L4 Low Intermediate - 2,961



What was the overall
Measurable Skills
Gain (MSG) Rate for ESL?





32%

Bonus: What was the CT MSG target percentage for 2023-2024?

39%

How many ESL students have we already served in CT this year?

(1 hour or more)

A 6,003

B 8.906

C 10.240

D 13,643

13,643

CT has served 13,643 ESL students at 1 hour or more and 6,881 students at 12 hours or more.

Student entry level is highest at NRS ESL Level 3 (High Beginning) followed by NRS ESL 2 (Low Beginning).

